





Objectives of eSHRAM Portal

Centralized database of unorganized workers (UWs) including Construction Workers, Migrant Workers, Gig and Platform workers to be seeded with Aadhaar.

Portability of the social security benefits

## Who can register in eShram Portal?

- An unorganized worker (UW) aged between 16 to 59 years
- An unorganized worker (UW) who is not a member of EPFO/ESIC/NPS (Govt. funded)



#### Who is Unorganized Worker?

Any worker who is a home based-worker, self-employed worker or a wage worker in the unorganized sector including a worker in the organized sector who is not a member of ESIC or EPFO or not a Govt. employee is called an Unorganized Worker.



### What is Unorganized Sector?

Unorganized sector comprises of establishment/ units which are engaged in the production/ sale of goods/ services and employs less than 10 workers. These units are not covered under ESIC & EPFO.



## **Mandatory for registration**

- Aadhaar Number
- Mobile number linked with Aadhaar.
- Savings Bank Account number with IFSC code

\*\*e-Shram Card will be issued with unique UAN number & will be valid across the country



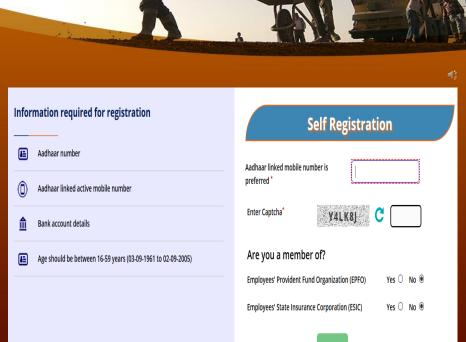
#### Benefits of Registering on eSHRAM portal:

- Pradhan Mantri Suraksha Bima Yojana It provides benefit of Rs. 2 Lacs at the time of accidental death and permanent disability & Rs. 1 Lac in case of partial disability.
- In future, all the social security benefits of unorganized workers will be delivered through this portal. In emergency and national pandemic like situations, this database may be utilized to provide necessary assistance to the eligible unorganized worker.





- Go to <a href="https://register.eshram.gov.in/#/user/self">https://register.eshram.gov.in/#/user/self</a> (Registration can be done at nearest CSC also)
- Put Aadhaar linked mobile number & Captcha Code.
- Select "No" for both EPFO & ESI.
- Portal will verify the mobile number with OTP.



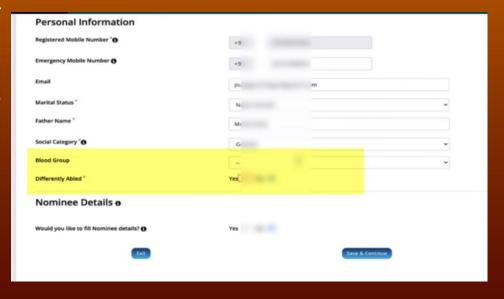
Portal will prompt user to enter the Aadhaar number & OTP will be sent to mobile number linked with Aadhaar Number.





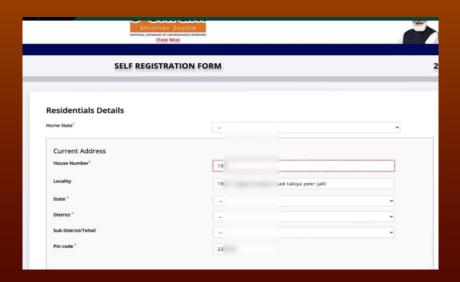
On the next step, portal will ask for personal details (Email address, Marital status, Father's name, Social Category, Blood Group, Disability Status, Nominee details)

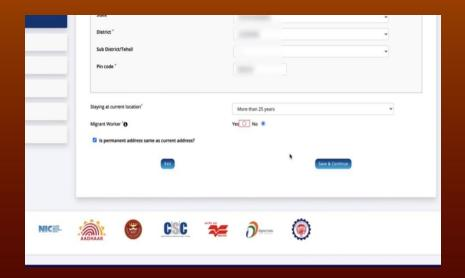






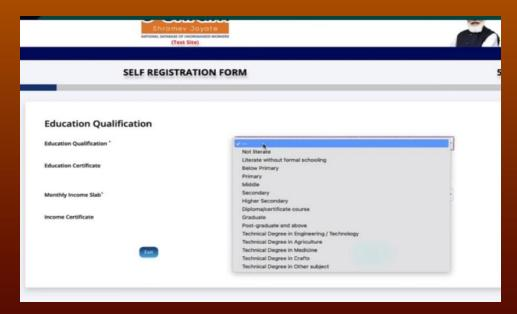
Current residential address to be given with Migrant Labour status





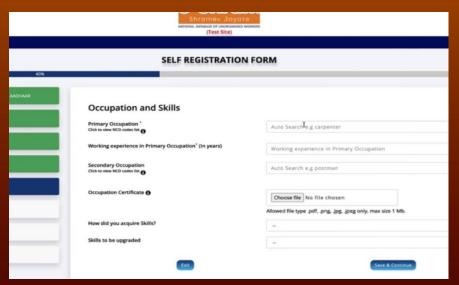


Educational Qualification to be given & Certificate to be uploaded





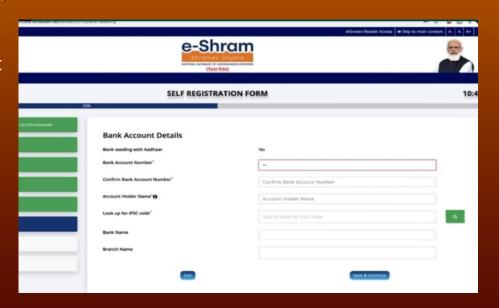
Occupation & skill details to be given (Primary Occupation & Secondary Occupation) with NCO code & training details. If worker didn't receive any training, Govt may organize training programme



40%	SELF REGISTRATION	N FORM	
ILAR AS PER AACHAAR			
	Occupation and Skills		
	Primary Occupation " Click to view NCO codes list ()	Social Work Associate Workers	
	Working experience in Primary Occupation* (in years)	4.	
N	Secondary Occupation Click to view MCD rades list o	Auto Search e.g.postman	
	Occupation Certificate ()		
	•	Choose file No file chosen  Allowed file type .pdfpngjpg .jpeg only, max size 1 Mb.	
	How did you acquire Skills?	Did not receive any vocational / Technical training	
	Sub Skills	Self-Learning	-
	Skills to be upgraded	To receive formal vocational training	-
		Save 5_terminal	

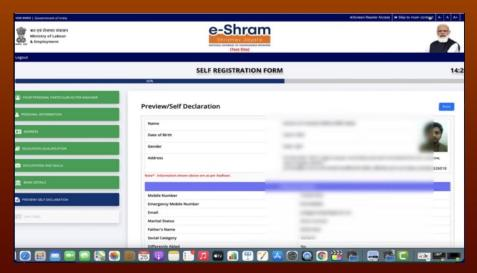


➤ Bank account details to be given with Account Holder name, Account Number & IFSC Code





➤ After filling all the above details, a summary will display with declaration & e-Shram card will be issued after OTP verification





#### Sample UAN card issued to each worker after registration





भारत सरकार **GOVT. OF INDIA** 



नाम / Name पिता का नाम / Father's Name जन्म तिथि / DOB लिंग / Gender

शारदा प्रसाद मोर्य /

Anant Bahadur Maurya

10/08/1 Male / पुरुष

Universal Account Number (UAN)

7100

8905

श्रम एवं रोजगार मंत्रालय । MINISTRY OF LABOUR & EMPLOYMENT

#### श्रम एवं रोजगार मंत्रालय, भारत सरकार

MINISTRY OF LABOUR & EMPLOYMENT, GOVT. OF INDIA

Primary Occupation

Information and Communications

Technology Installers and Servicers (networking and surveillance workers

etc)

Current Address

Makanpur Rohi, Bank Of Baroda,

Gyanpur, I Uttar Pradesh-

221404

Contact Number

(Self)

(Emergency)
To reprint the card and update details, visit https://eshram.gov.in and to find the nearest CSC centre, visit https://findmycsc.nic.in







eshram-care@gov.in

जिनकी मेहनत देश का आधार, सपना उनका हुआ साकार

जिनको महनत देश का आधार, सपना उनका हुआ साकार





# Thank You

